

ALL-ROUND PERFORMER

GOOD YEAR.

SOLID PERFORMANCE ON ANY ROAD

Tough enough for the city streets and durable for long-distance hauling. The KMAX and KMAX GEN-2 ranges are designed for light vehicles to conquer any road, whatever the season. These tyres guide you along city roads and curbsides. With high mileage and great robustness. And ultimate peace of mind.



THE KMAX AND KMAX GEN-2 OFFER YOU

Performance in all applications

Count on an **a reliable tyre** for any situation on any route.

All-weather capabilities

Conquer all weather conditions, and comply with the most stringent winter regulations.

All KMAX and KMAX GEN-2 tyres are 3PMSF marked.

Extended mileage

Get **great mileage** out of your **tyre budget**.

High levels of traction

Rely on a **firm grip** throughout the whole tyre life cycle.

Thanks to the KMAX technology, you're all set to travel the everyday demanding roads. The robust carcass structure and extra tread stiffness turn all KMAX and KMAX GEN-2 tyres into a reliable partner for your fleet.

ENHANCED CARCASS CONSTRUCTION

ROBUST BEAD AREA

to cope with a **high variety of loads**



to absorb impact and provide comfort and durability



THE RIGHT TYRE WHEN YOUR FLEET NEEDS:













Want to prepare your fleet for the future? With the KMAX GEN-2 you're ready for where the road takes you. Rely on the robustness of the KMAX range, and enjoy the innovative features of this new generation.

THE NEXT GENERATION WITH

Improved fuel efficiency

Lower rolling resistance reduces fuel costs and improves range for EV

Electric Drive Ready tyres

Enable your fleet to handle **increased weight and torque** of electric vehicles

Integrated RFID

Efficiently monitor and manage your tyres

KMAXS KMAX S GEN 2

ROBUSTNESS COMBINED WITH HIGH LATERAL STABILITY AND **GREAT MILEAGE**

The KMAX S tyre strengthens your fleet with robustness, versatility, handling stability and all-weather capability, keeping your vehicle stable on all types of roads.



5-RIB DESIGN

4-RIB DESIGN



MULTI-RADIUS SAW TOOTH SHOULDER

on wet and slippery roads.

SOLID SHOULDER RIBS

Limited rib movement ensures even shoulder wear.



HIGH NET-TO-GROSS RATIO

High wearable tread volume means high mileage.



INTELLIMAX RIB TECHNOLOGY

GROOVES Additional edges provide extra grip

Bridges in the center grooves create a stiffer design, reducing wear and providing lateral stability.



KMAX S GEN-2 ADDITIONAL FEATURES



Optimized tread design Providing higher fuel efficiency and Electric Drive Readiness.



RFID technology For accurate tyre tracking.



KMAX D KMAX D GEN 2

HIGH TRACTION COMBINED WITH GREAT MILEAGE AND ROBUSTNESS

The KMAX D tyre combines high mileage, traction and robustness with all-weather capability and versatility. Keep traction on various surfaces, and effortlessly handle high torque. A tyre designed for modern fleets, prepared for a wide range of applications.





DIRECTIONAL TREAD PATTERN

To evacuate water, mud and snow resulting in high traction.

OPEN GROOVES AND IN DEPTH SIPES

Creating additional biting edges to provide more traction thorough the entire life of the tyre.



PROGRESSIVE CENTRELINE HUMPS

Limit block movements and wear for excellent mileage and traction.



SHOULDER TIE BARS

Reinforced shoulder areas to ensure even wear.

KMAX D GEN-2 ADDITIONAL FEATURES



Optimized tread design
Providing higher fuel efficiency
and Electric Drive Readiness.



RFID technologyFor accurate **tyre tracking**.

KMAX T

RELIABILITY AND HIGH MILEAGE FOR LOW PLATFORM TRAILERS

The KMAX T tyre provides an excellent solution for low platform trailers. Experience all-year-long mobility, and comply with M+S and 3PMSF regulation. Improve your mileage with this robust tyre, even in very challenging conditions.



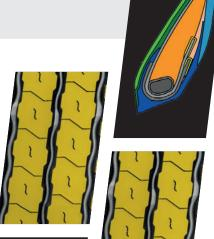
/ M+S FRT

4-RIB TREAD DESIGN

Optimized pressure distribution in the footprint for even wear and high mileage.

LONGITUDINAL AND RADIAL SIPES

Multiple biting edges to provide more grip on wet roads and snow.



IMPROVED BEAD CONSTRUCTION

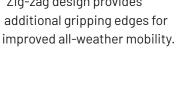
For demanding applications of low-platform trailers.

ABRASION-RESISTANT TREAD COMPOUND

To withstand the high contact stresses typical of low-platform trailers.



Zig-zag design provides additional gripping edges for





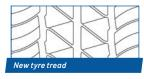
KMAX AND KMAX GEN-2 TECHNICAL DATA

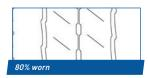
REGROOVING RECOMMENDATIONS

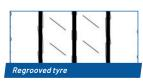
Goodyear KMAX and KMAX GEN-2 tyres are both retreadable and regroovable and have been developed for optimised sustainability, allowing fleets to make the best use of their tyre assets and substantially reduce their cost per mile and environmental footprint.

KMAX S AND KMAX S GEN-2 17,5"-19.5"

4-RIB DESIGN



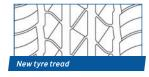




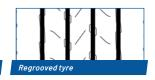


Max. regrooving depth 3mm, regrooving width 6-8mm.

5-RIB DESIGN



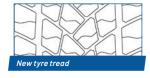






Max. regrooving depth 3mm, regrooving width 6-8mm.

KMAX D AND KMAX D GEN-2 17,5"-19.5"



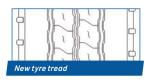


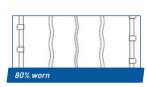


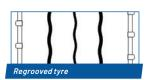


Max. regrooving depth 3mm, regrooving width 6-8mm.

KMAX T 17,5"-19.5"









Max. regrooving depth 3mm, regrooving width 6-8mm.

SIZES AND SPECIFICATIONS

TYRE DESIGN NAME	SIZE	LOAD / SPEED INDEX 1	LOAD / SPEED INDEX 2	FUEL EFFICIENCY	WET GRIP	EMIS	ISE SIONS S / dB)	SNOW GRIP 3PMSF	M+S
KMAXS	205/75 R 17.5	124/122 M		D	В	А	69	~	~
	225/75 R 17.5	129/127 M		D	В	А	69	~	~
	235/75 R 17.5	132/130 M		D	В	А	69	~	~
	265/70 R 17.5	139/136 M		С	В	А	69	~	~
	245/70 R 19.5	136/134 M		D	С	А	71	~	~
	305/70 R 19.5	148/145 M		С	С	А	71	~	~
KMAX S GEN 2	215/75R 17.5	128/126M		С	С	А	71	~	~
	245/70R 17.5	136/134M		С	С	А	71	~	~
	265/70R 19.5	140/138M		UNDER DEVELOPMENT				~	~
	285/70R 19.5	146/144L	144/142M	UNDER DEVELOPMENT				~	~
KMAX D	205/75 R 17.5	124/122 M	126/124G	D	С	В	74	~	~
	225/75 R 17.5	129/127 M		D	С	А	73	~	~
	235/75 R 17.5	132/130 M		D	В	А	71	~	~
	265/70 R 17.5	139/136 M		D	В	А	71	~	~
	245/70 R 19.5	136/134 M		D	В	А	72	~	~
	305/70 R 19.5	148/145 M		С	С	А	72	~	~
KMAX D GEN 2	215/75R 17.5	128/126M		С	С	А	71	~	~
	245/70R 17.5	136/134M		С	С	А	72	~	
	265/70R 19.5	140/138M		UNDER DEVELOPMENT				~	~
	285/70R 19.5	146/144L	144/142M	UNDER DEVELOPMENT				~	~
KMAXT	215/75 R 17.5	136/134 J		С	В	А	67	~	~
	235/75 R 17.5	143/141 J	144/144 F	С	В	А	69	~	~
	245/70 R 17.5	143/141 J	146/146 F	В	В	А	70	~	~
	205/65 R 17.5	129/127 K	132/132 J	С	В	А	70	~	~
	245/70 R 19.5	141/140 J		С	В	А	69	~	~
	285/70 R 19.5	150/148 J		В	В	А	70	~	~
	265/55 R 19.5	141/140 J	142/142 G	С	В	А	71	~	~









Goodyear Operations S.A. Avenue Gordon Smith L-7750 Colmar-Berg Luxembourg

www.goodyear.eu/truck

Subject to modifications and errors. Products and data are shown for illustrative purposes only Graphic accuracy and logo placement may differ from the genuine product.



(1123/ENG)

